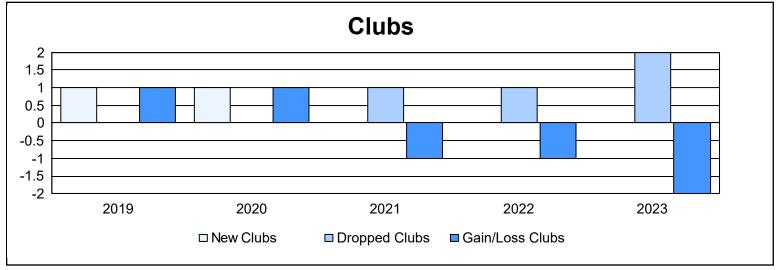
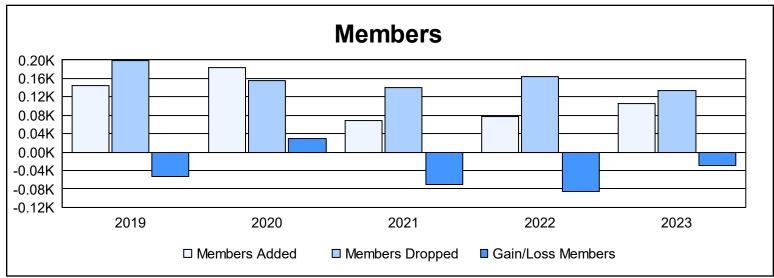
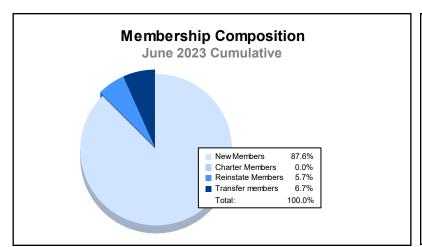
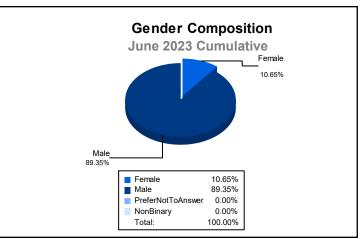
District 110CW As of June 2023 Cumulative

Year	New Clubs	Dropped Clubs	Gain/ Loss Clubs	New Members	Charter Members	Reinstate Members	Transfer Members	Total Member Added	Total Members Dropped	Gain/ Loss Members
2018-2019	1	0	1	100	21	8	16	145	198	-53
2019-2020	1	0	1	138	23	10	13	184	155	29
2020-2021	0	1	-1	51	0	13	5	69	140	-71
2021-2022	0	1	-1	64	0	9	4	77	163	-86
2022-2023	0	2	-2	92	0	6	7	105	134	-29
Average	0	1	0	89	9	9	9	116	158	-42









MBR0065 Page 2 of 2 10/6/2023 2:52:34PM